FAMILY RESOURCE AGENCY OF NORTH GEORGIA 2020-2021 ANNUAL REPORT

Service Area: Six Northwest Counties in Georgia



County	EHS	HS	HS/PreK	ССР	Total
Catoosa	48	101	20	16	185
Chattooga	56	34	0	0	90
Dade	16	34	0	16	66
Murray	24	34	0	16	74
Walker	64	85	40	16	205
Whitfield	104	165	20	32	321
Total children	312	453	80	96	941
Total Classes	39	27	4	12	82
# of Staff					253



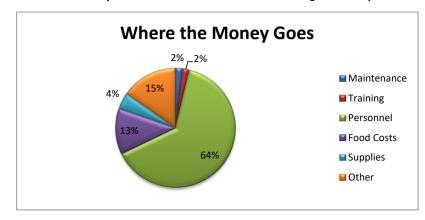


Budget Information							
	Maintenan						
2020-2021	ce	Training	Personnel	Food Costs	Supplies	Other	Total
Head Start	\$99,267	\$73,621	\$3,258,811	\$539,748	\$266,278	\$534,716	\$4,772,440
Early Head Start	\$118,979	\$112,753	\$3,655,891	\$415,854	\$252,361	\$609,304	\$5,165,142
EHS-Child Care Parntership	\$12,788	\$37,065	\$699,306	\$36,468	\$19,927	\$723,676	\$1,529,230
Head Start Carry Over							
CACFP-HS				\$328,346			\$328,346
CACFP-EHS				\$194,982			\$194,982
CACFP-EHS/CCP				\$24,282			\$24,282
Georgia Pre-K	\$432	\$1,193	\$318,204		\$4,457	\$23,992	\$348,278
Totals	\$231,466	\$224,632	\$7,932,212	\$1,539,680	\$543,023	\$1,891,688	\$12,362,700

*covered by HS

*Overage	covered	bv HS

Revenue source	Budget 2020-2021
Head Start	\$4,772,440
Early Head Start	\$5,165,142
EHS-Child Care Partnership	\$1,529,230
CACFP-HS	\$328,346
CACFP-EHS	\$194,982
CACFP-EHS-CCP	\$24,282
Georgia Pre-K	\$348,278
Totals	\$12,362,700



Program Information						
Regulatory Monitoring			Child/Family Data for 2020-2021			
Agency	Compliant		Criteria	EHS	HS	ССР

FAMILY RESOURCE AGENCY OF NORTH GEORGIA 2020-2021 ANNUAL REPORT

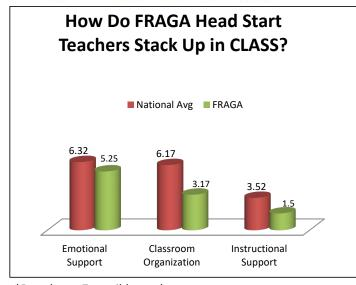
Federal Review	Yes
Licensing Reviews	Yes
Annual Audit	Yes
Quality Rated	Yes
CACFP	Yes



111 (1 (0112 1121		
406	575	129
55	n/a	n/a
100%	100%	100%
1.0%	5.0%	0.0%
15.0%	23.0%	17.0%
321	530	111
12.8%	12.0%	11.6%
86%	74%	84%
92%	95%	92%
37%	55%	14%
31%	35%	10%
20	13	9
11	14	5
33	43	24
	55 100% 1.0% 15.0% 321 12.8% 86% 92% 37% 31% 20 11	55 n/a 100% 100% 1.0% 5.0% 15.0% 23.0% 321 530 12.8% 12.0% 86% 74% 92% 95% 37% 55% 31% 35% 20 13 11 14



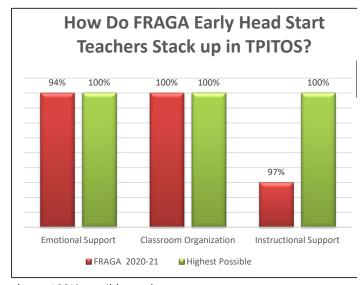
Classroom Assessment Scoring System®



^{*}Based on a 7 possible total score

TEACHING PYRAMID INFANT-TODDLER OBSERVATION SCALE





*Based on a 100% possible total score



FAMILY RESOURCE AGENCY OF NORTH GEORGIA 2018-2019 ANNUAL REPORT









Child Outcomes Birth to Five 2020-2021

